
7.3 MASTER PLAN DIAGRAMS BROOKHURST JUNIOR HIGH | OVERVIEW



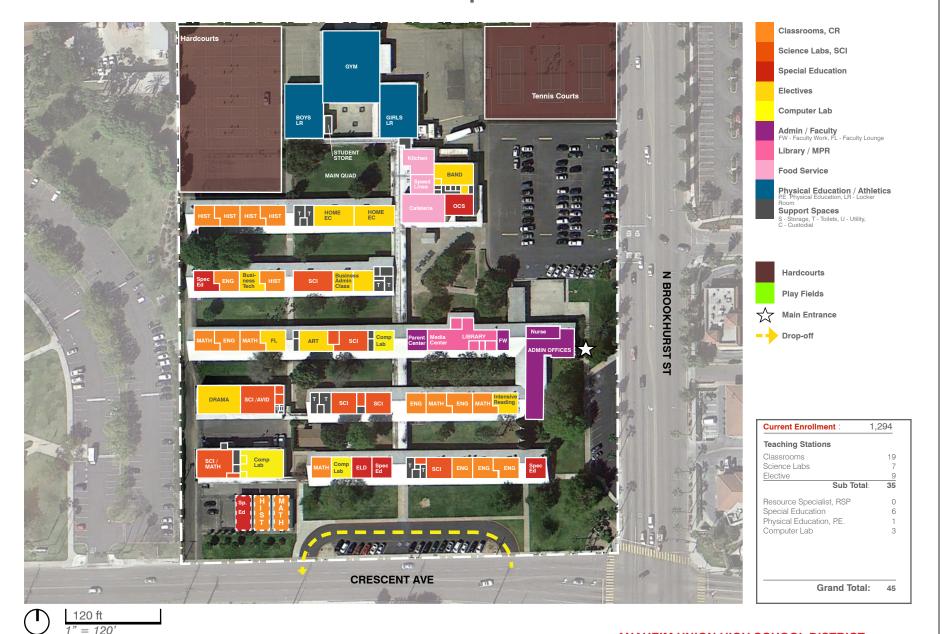


SECTION 7 MASTER PLAN DIAGRAMS

7.3 MASTER PLAN DIAGRAMS BROOKHURST JUNIOR HIGH | EXISTING

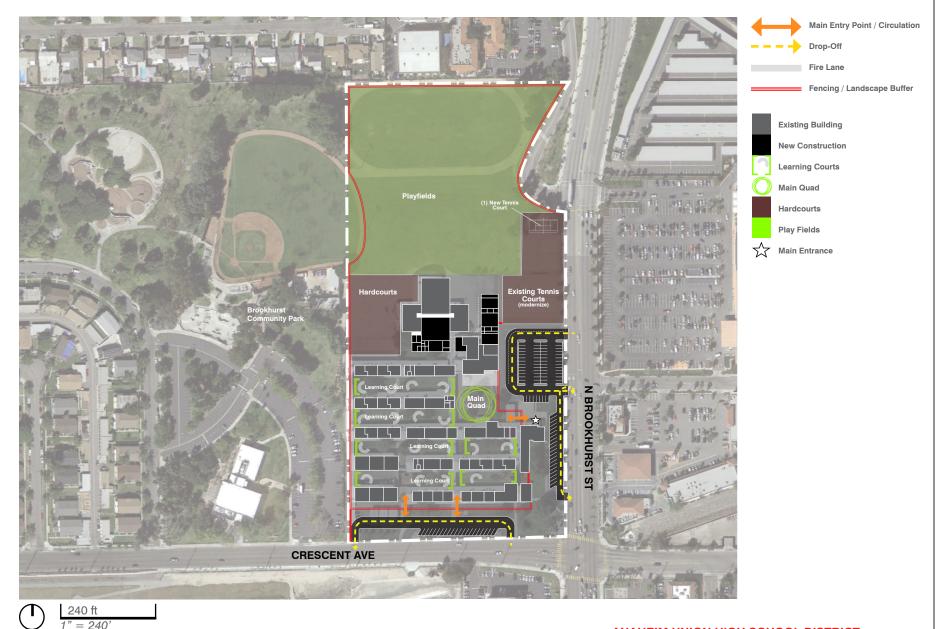
Anahen Unified High School Datict began a long range Facilities Master Pan in October 2013. Over the last 7 months, the Datict has engaged bootd will staff, kenner, principia, community members and lasterility in the datication and what the vision of UHRS's school date out the school and staff, and the school and the school assessment and school and the vision and UHRS's school date out This school and school and the school assessment and school and the school assessment and school and school and school and the school assessment and school and

Facility Master Planning is, by its nature, a broad endeavor. The Facilities Master Plan (FMP) developed is a "living" document and also a strateg planning tool that will identify short-term and long-term facility goals for the District.

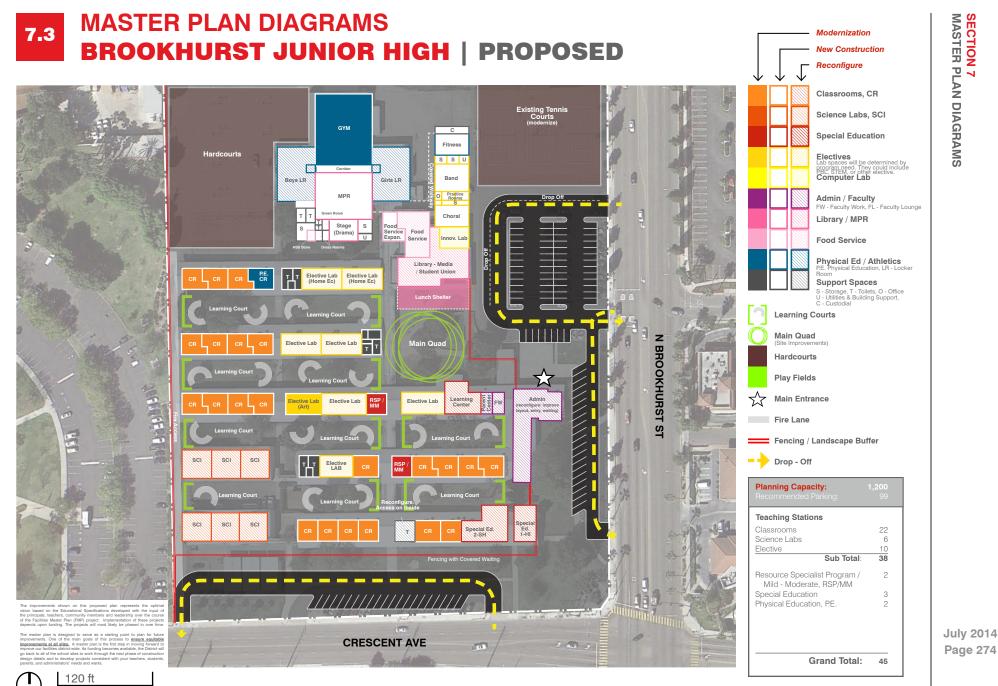




7.3 MASTER PLAN DIAGRAMS BROOKHURST JUNIOR HIGH | PROPOSED OVERALL + CIRCU.



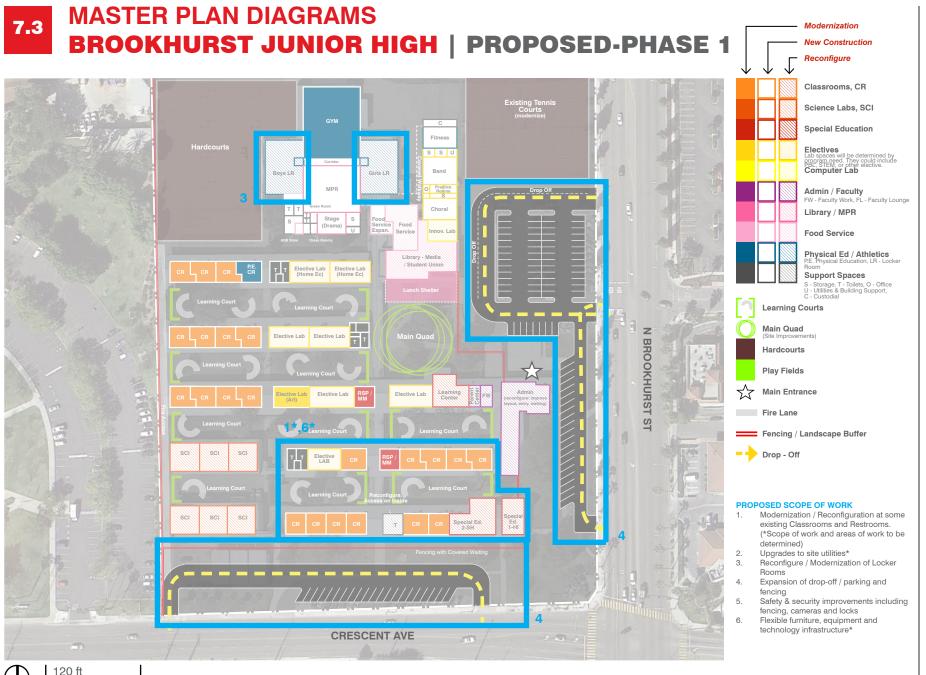




 $= 120^{\circ}$

Page 274

LPA



= 120

July 2014

SECTION 7 MASTER PLAN DIAGRAMS

LPA

Page 275

MASTER PLAN DIAGRAMS 7.3 **BROOKHURST JUNIOR HIGH | PROGRAM**

Brookhurst Junior High School Anaheim Union High School District

1200 Student Program

Statistical Summary

1200 Student Master Plan Capacity (State Loading @ 31.5 Students/Teaching Station = 38 TS)
600 Students/Grade (Grades 7-8)
100 Students/Period = (3.25) Teaching Stations (7 Period Day, 31.5 Students/TS)

Scheduled Spaces:

Academic	Class/Lab	Regular	Regular	Student C	Capacity	Square
Department	Capacity	Classrooms	Labs			Footage
				State Loading	AUHSD	
Grade 7	27/31.5	0	-	0	0	0
Grade 8	27/31.5	0		0	0	0
Sciences	27/31.5	-	0	0	0	0
Applied Arts/Technology	27/31.5	-	0	0	0	0
Visual Arts	27/31.5	-	0	0	0	0
Multi-Purpose/Performing Arts	27/31.5	-	2	54	63	12,230
PE/gym	27/0	2		27	0	2,160
Info Commons	27/0	0	-	27	0	0
Total: Academic		2	2	108	63	14,390
RSP	13/28	0	-	0	0	0

RSP	13/28	0	-	0	0	0
Special Ed (Edit per School)	13/15	0	-	0	0	1,060
Total: All Spaces		2	2	108	63	15,450

Total: All Spaces

108 63

Support Spaces:	
Administration:	0
Health:	0
Media Center:	0
Student Services:	0
Food Service:	4,400
Custodial Support Services:	500
Total Support:	4,900
Subtotal:	20,350
Circulation @ 25%:	6,716
Total Proposed:	27,066

Brookhurst Junior High School Anaheim Union High School District

Depart:	Space:	Type:	Area:	Number:	Total	Dep	artment by T	ype
					Area:	SC	NS/ANC	SP
						Scheduled	Ancillary	Support
						1	on-Scheduled	

Multi-Purpose/Performing Arts

						3,000	9,230	0
30	Restrooms	ANC	200	2	400			
29	Performing Arts Office	ANC	100	1	100			
28	Wardrobe	ANC	150	1	150			
27	Choral Room	SC	1,200	1	1,200			
26	Practice Room	ANC	225	2	450			
25	Storage	ANC	200	1	200			
24	Instrumental Room	SC	1,800	1	1,800			
23	Toilet	ANC	65	2	130			
22	Dressing Room/Green Room	ANC	150	2	300			
21	Music Platform/Drama	NS	1,200	1	1,200			
20	Table/Chair/Equipment Storage	ANC	200	3	600			
19	Student Store	ANC	200	1	200			
18	Multi-Purpose Room	NS	5,000	1	5,000			
17	Lobby	ANC	500	1	500			

Physical Education

ical	Eat	ICation							
	31	Gymnasium	ANC	9,000	0	0			
	32	Storage	ANC	200	0	0	Equipment,	Uniform	
	33	Fitness Studio (dance, fitness)	SC	1,200	1	1,200			
	34	Fitness/PE Classroom	SC	960	1	960			
	35	Boys Locker Room	ANC	1,800	0	0			
	36	Girls Locker Room	ANC	1,800	0	0			
	37	Coaches Office	ANC	200	0	0			
	38	Coaches Locker Room	ANC	150	0	0			
							0	2,160	C
_							2,1	160	

Special Education - LHS, SH, Autism

tream/Le	earning Ce	
		enter
0	1,060	(
1,060)	
	0	,

July 2014 Page 276

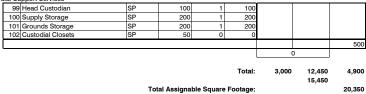
LP⁄

7.3 MASTER PLAN DIAGRAMS BROOKHURST JUNIOR HIGH | PROGRAM

Student Services Nutrition Services

91	Serving Kitchen/Food Prep	SP	800	1	800		
92	Dry Storage	SP	150	0	0		
93	Ref. Freezer	SP	75	0	0		
94	Serving Line	SP	1,200	0	0		
95	Office	SP	75	0	0		
96	Changing Room	SP	50	0	0		
97	Toilet	SP	75	0	0		
98	Lunch Shelter	SP	3,600	1	3,600		
							4

Custodial Support Services



NOTE:

SC Scheduled Teaching Station, Classroom or Lab.

AC Ancillary Space, Square Footage totaled as part of Department Areas.

SP Support Spaces

NS Non-Scheduled Teaching Station



7.3 MASTER PLAN DIAGRAMS BROOKHURST JUNIOR HIGH | PROJECT COST SUMMARY

SCOPE OF WORK CATEGORIES	TOTAL	PROPOSED PHASE 1
1. Modernize & Reconfigure Existing Classroom & Lab Buildings	\$4,719,000	\$2,250,000
2. Existing Building Systems & Toilets	\$7,489,000	\$3,750,000
3. Site Utilities	\$2,641,000	\$1,300,000
4. New Construction Classrooms	\$567,000	\$0
5. Design Lab, Science, and Career Tech Education	\$4,190,000	\$0
6. Performing Arts Improvements	\$2,518,000	\$0
7. Multipurpose / Food Service Improvements	\$8,033,000	\$0
8. Physical Education Improvements	\$3,729,000	\$3,100,000
9. Administration & Staff Support	\$865,000	\$0
10. Student Collaboration & Student Support Services	\$1,898,000	\$0
11. Safety & Security	\$4,067,000	\$3,500,000
12. Outdoor Learning Quads	\$1,418,000	\$0
13. Exterior Play Fields & Hardcourts	\$2,320,000	\$0
14. 21st Century Learning Classroom Flexibility	\$1,175,000	\$587,500
15. Technology Infrastructure	\$836,000	\$418,000
Total Construction / Project Cost (2014\$)	\$46,465,000	\$14,905,500

July 2014 Page 278

ANAHEIM UNION HIGH SCHOOL DISTRICT Facilities Master Plan

LPA